


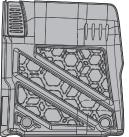
TOYOTA-TUNDRA 2014-2021

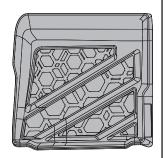
INSTALLATION MANUAL

FLOOR LINERS SET TUNDRA 2015 CREWMAX

PART #: 1140NNTJTO01A16







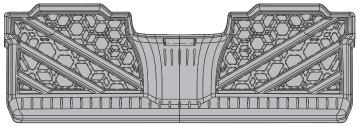
ALL TYPE OF CABS

LH RH PART #: 1140ENTUTO01A18 *PART #:* 1140FNTUTO01A17

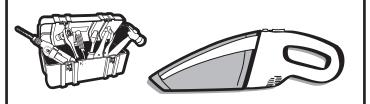
IMPORTANT

NOT DESIGNED OR RECOMMENDED FOR MODELS EQUIPPED WITH VINYL FLOORING





TOOLS







READ CAREFULLY BEFORE INSTALLATION

CHECK LIST

*Already installed in the piece

ITEM	DESCRIPTION	DRAWING	AMOUNT
A	* DOME - AIRDESIGN	<u>airdesia</u>	Included 3 pieces



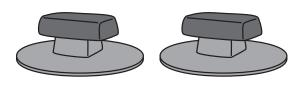
TOYOTA-TUNDRA 2014-2021

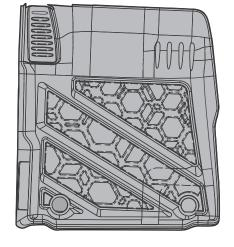
INSTALLATION MANUAL



2 IDENTIFY

MAKE SURE YOUR VEHICLE ALREADY HAVE OEM CAR MAT FASTENERS YOU MUST HAVE THEM FOR PROPER INSTALLATION




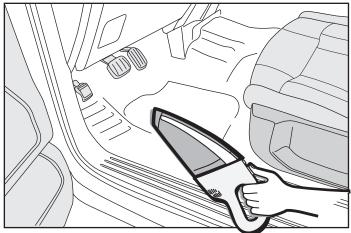


IF IT DOES NOT HAVE, GET THIS PARTS FROM YOUR LOCAL DEALER

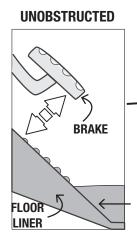


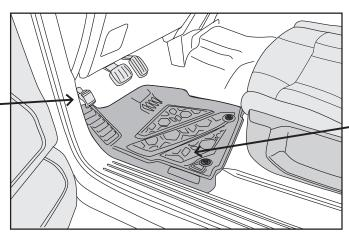















DATE: 11.01.2016

México 01 800 623 79 52 / USA 844 280 2775

PG. 2



TOYOTA-TUNDRA 2014-2021

INSTALLATION MANUAL





FOR REAR SIDE REPEAT STEPS 3 & 4

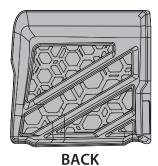
RH

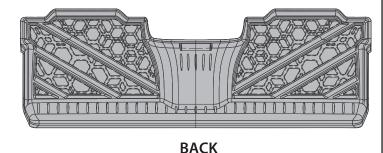
FRONT



REAR

FRONT





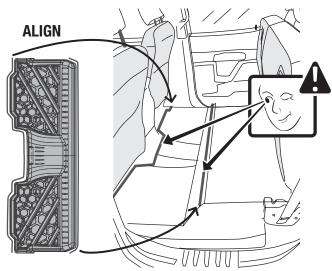
8 LIFT UP

DATE: 11.01.2016



MOUNT





IMPORTANT

FAILURE TO CORRECTLY INSTALL OR RE-INSTALL THE FLOOR LINER TO THE ABOVE INSTUCTIONS COULD RESULT IN THE LOSS OF CONTROL OF THE VEHICLE AND DEATH OR SERIOUS INJURY.

REGULAR CLEANIGN EXTENDS THE LIFE OF YOUR FLOOR LINERS. CLEAN USING ONLY A MILD DETERGENT SOAP AND WATER. DO NOT USE HARSH CHEMICALS OR ABRASIVE TYPE CLEANERS AS THESE PRODUCTS MAY DAMAGE THE FLOOR LINER.